
Learning Summer A Pk - 3rd Grade Learning Supplement Created by Leilani Melendez


God made the sun on day 4.

I can draw the sun.





I see a lot of animals that God made. They live in the sand and water.



Dear Parents,

I always wondered why we don't find more ways to

praise and worship God through all things. "All things came into being through Him, and apart from Him not even one thing came into being that has come

into being." John 1:3 And that includes our ability to write, count and draw. Since my daughter, who has Down Syndrome, struggles in this area, I see are ability to communicate through words

and pictures as a gift and blessing. You can use this packet however you like but here are

some tips.

- We use this as a daily warm-up, getting through multiple pages daily to remind her of what God did and build those beautiful fine motor skills and
- At the beginning of each page we read together and
- she circles each word as she reads it. Through repetition and practice, every day gets better. Feel free to add colors, change up writing utensils
- (Markers, crayons, colored pencils), and ad context to bring the meaning of each page to life. I also enjoyed writing and practicing on the back of each
- page, reinforcing skills that she struggles with or expanding on the topics that we are talking about. Feel free to do this and don't forget to be creative.


I want to encourage you to make this packet you own, perfect to meet the needs of your child in order for them to

thrive and grow. Many Blessings, Leilani Melendez Leilani@livingwitheve.com Dear Parents,

On the last four pages of each month, you will find word cards. Here are some fun games and activities you can do with these cards to help reinforce sight reading and phonics.

- Cut out the words from the word page. Have the child lay the word on top of the picture.
- Cut out the words and pictures. Play a matching game.
- Make two copies of the word cards (or picture cards) and play a matching game.
- After the child has had some practice with the words, lay out three of the word cards. The parent will call out one of the words and the child will find it. They can keep it or lay it on the picture page.
- On the word cards you can have them draw their own picture of the word on the back of each card.

To see them used in action, visit my YouTube Channel at Living With Eve.





I love June



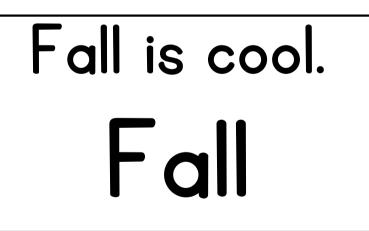


There are four seasons in a year. Winter is cold. **Winter**

Spring is warm. Spring



Summer is hot. Summer





Summer begins in the month of June. I can circle cloths I wear in June.



I like to wear flip-flops.



I like to wear shorts.



I like to wear a tank top.



I like a lot of things in June.

Circle each word as you read then draw a line to the picture.

I eat watermelon.	
I eat pineapple.	
I eat kiwi.	
I eat oranges.	
I eat mangos.	
I love ice cream.	
I love popsicles.	
I love smoothies.	
I love lemonade.	





